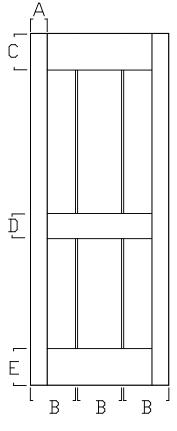
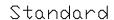
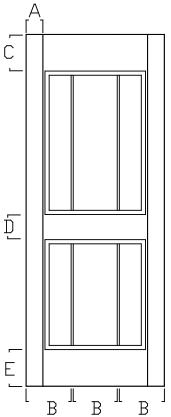
Classic Framed Board And Batten Panel Standards Unless Otherwise Specified Implied Board Widths Vary By Request.

	Impact		Non Impact
A. Vertical Stile Width	2"		2"
B. Board Width	⅓ □f Po	nel Width	⅓ □f Panel Width
C. Top Rail Height	4"		4"
D. Mid Rail Height	2¼"		2¼"
E. Bottom Rail Height	4"		4"
Thickness	14"		1¼ "
Maximum Panel Size	30″ 120″	Width Height	30″ 120″
Λ	,	1	







With Optional Beading Ver. 1